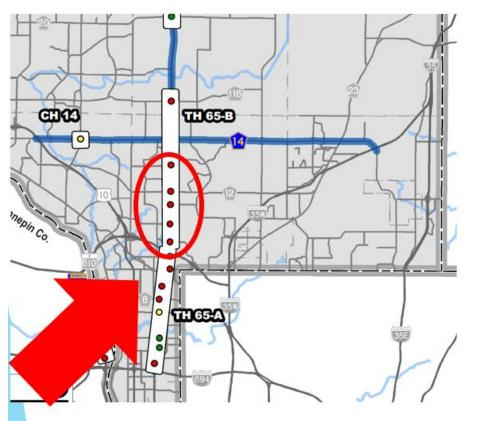
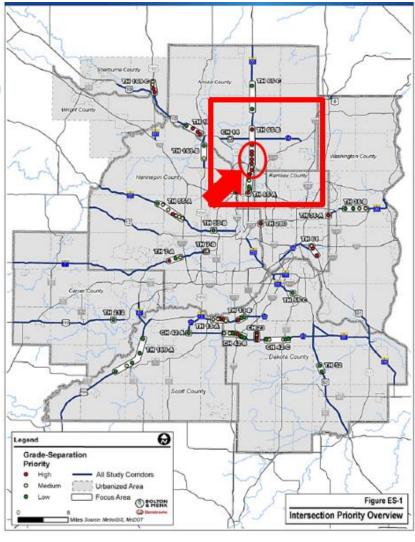
91 Intersections Identified - 31 Intersections High Priority (Red) - 10 High Priority Intersections on TH65

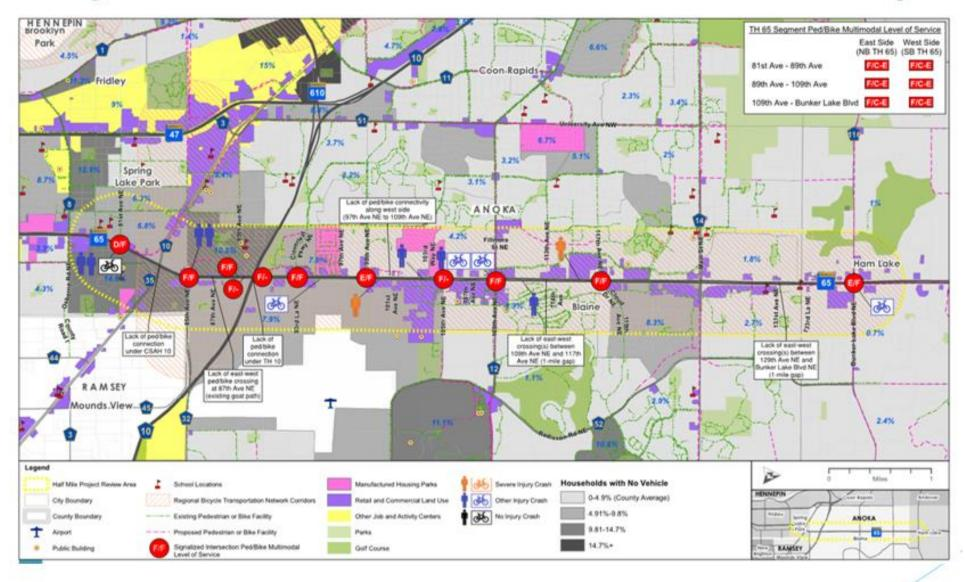








Hwy 65 - Bike & Pedestrian Crash Map



Traffic Conditions Map



FUTURE GROWTH BY 2045

As traffic continues to grow, delays and congestion are expected to worsen.

Wait times on side streets will increase because so much time is needed to move the north-south traffic on Highway 65.

How travel times will increase by 2045

Southbound

Morning (6-9 am) currently ~22 min



13 Minute Increase

Northbound

Evening (3-6 pm) currently ~24 min



16 Minute Increase

2017-2018:

135W @ 95th Ave

= 59,000 AADT

TH65 @ 109th Ave

= 65,000 AADT

