

#### Minnesota's Corporate Tax Revenues

Presented by

Dr. Laura Kalambokidis

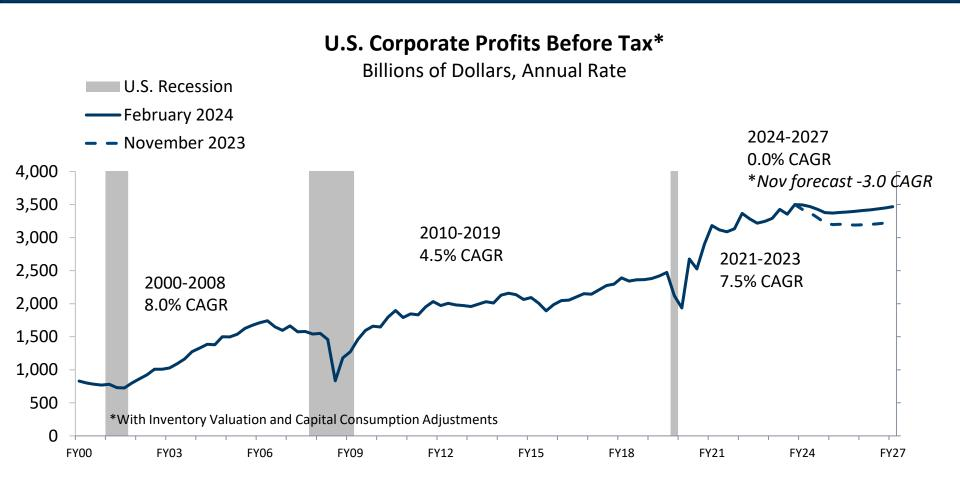
Minnesota House Tax Committee

March 6, 2024

## **Economic and Revenue Outlook**



# Corporate Profits Forecast Higher than in November

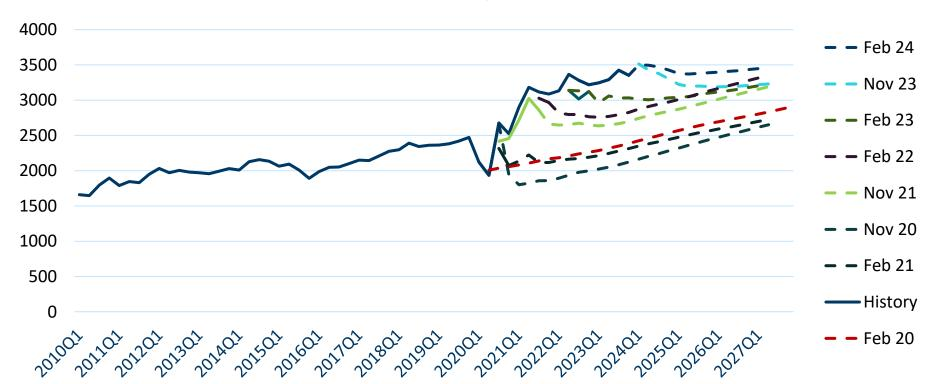


Source: U.S. Bureau of Economic Analysis (BEA); IHS Economics; Minnesota Management & Budget (MMB)

#### **SPGMI Corporate Tax Profits Forecast Since 2020**

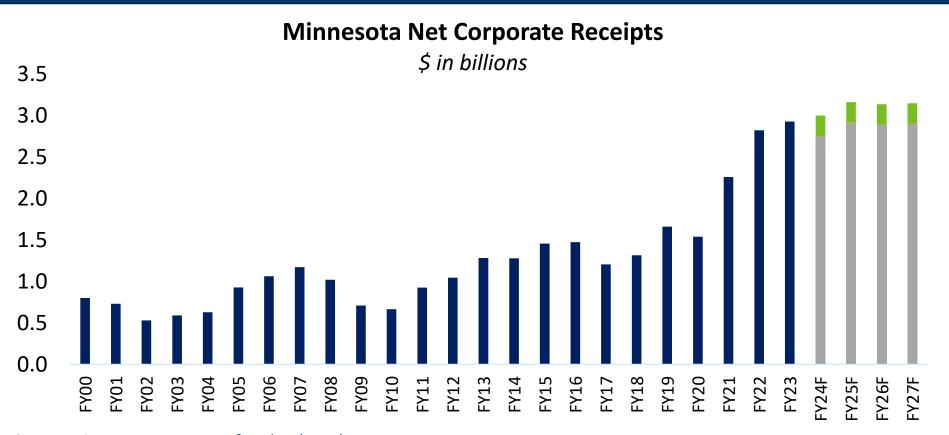


Billions of Dollars, Annual Rate



Source: SPGMI

## Minnesota Corporate Tax Receipts by Fiscal Year

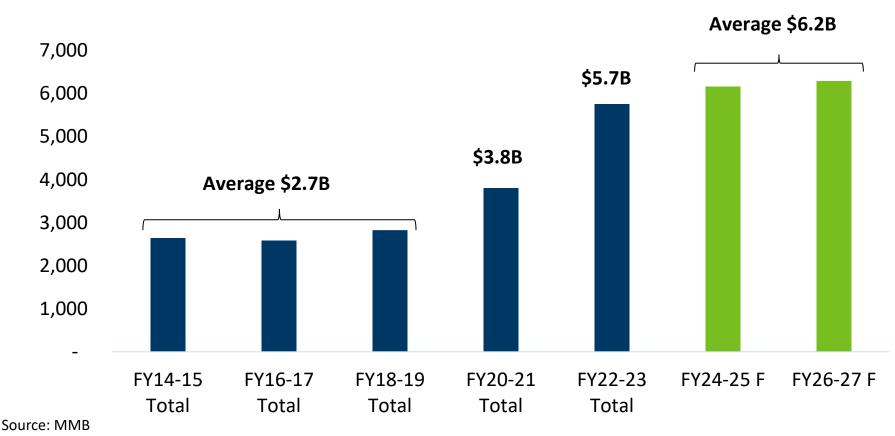


Source: Minnesota Management & Budget (MMB)

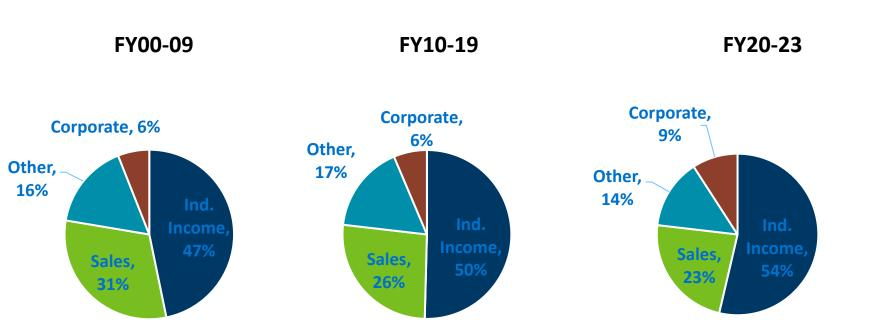
It took 16 years for total corporate tax receipts to double from \$1B to \$2B, from FY05 to FY21. If we exceed \$3B in FY24, it will have taken only 5 years to double, from FY20 to FY24. Green indicates the impact of legislative changes.

## Minnesota's Biennial Corporate Tax Revenue

**Biennial Receipts**Total Corporate Franchise Tax Receipts, *Millions* 



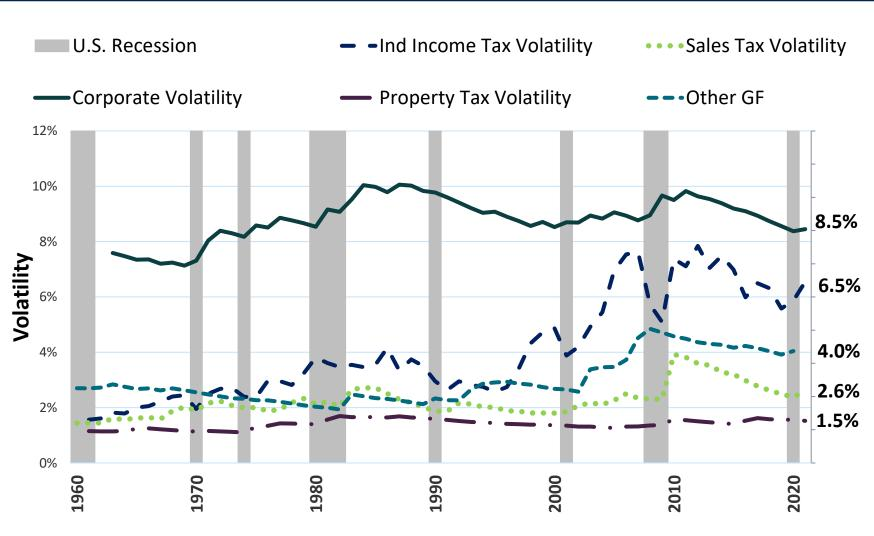
## Tax Shares in Minnesota's Revenue System



Source: Minnesota Management & Budget (MMB)

<sup>\*</sup>History has been revised to shift revenue from S-Corp receipts, which are now predominantly Pass-Through Entity Tax receipts, out of Corporate Tax and into Individual Income Tax.

# **Volatility of Minnesota's Tax Bases**



Source: Minnesota Management & Budget (MMB)