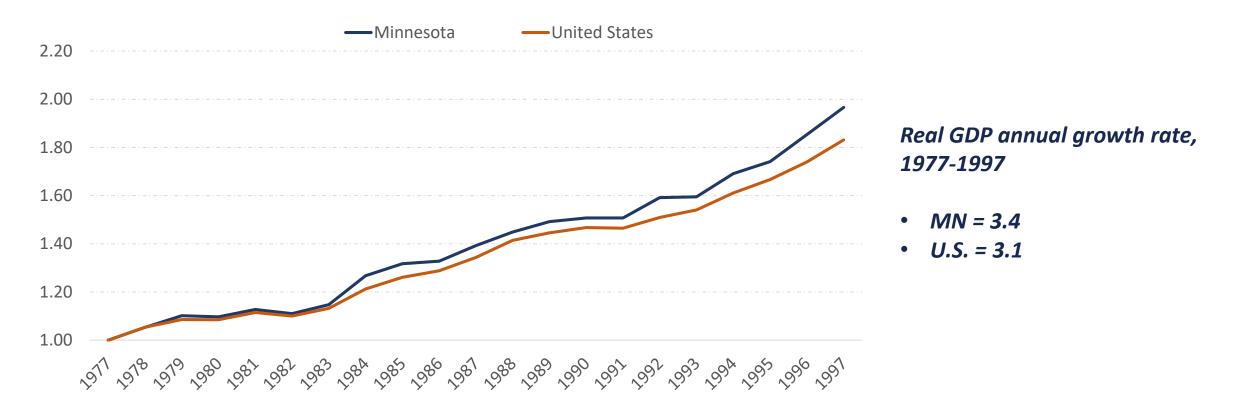


## Minnesota outpaced U.S. economy in the 1970's – 1990's

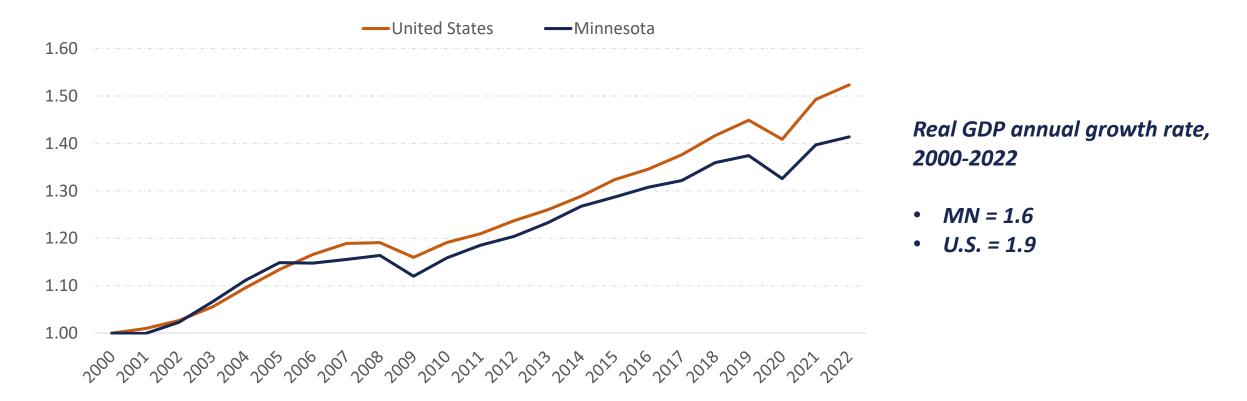
*Real GDP 1977-1997: Index (1977 = 1.00)* 



Source: Minnesota Chamber analysis of Bureau of Economic Analysis data

## Minnesota's GDP growth has lagged U.S. economy since 2000

Real GDP 2000-2022: Index (2000 = 1.00)



Minnesota:

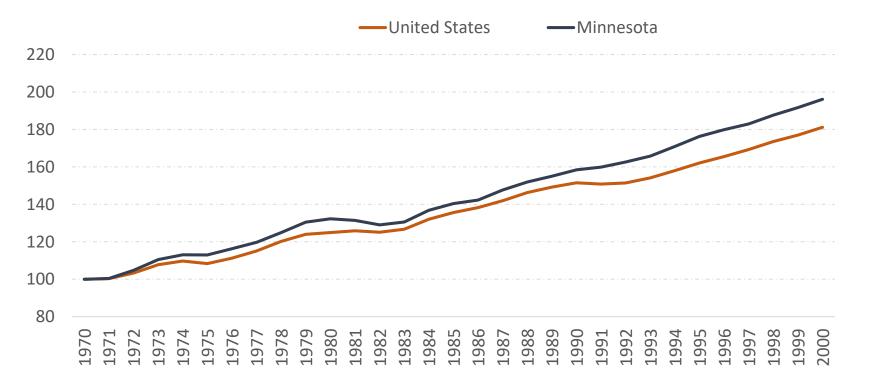
Source: Minnesota Chamber analysis of Bureau of Economic Analysis data

Minnesota: 2030

A framework for economic growth

## Minnesota total employment growth expanded faster than U.S. employment from 1970-2000

Total Employment 1970-2000: Index (1970 = 100)



Total employment compound annual growth rate (CAGR) 1970-2000

Minneso

- MN = 2.3%
- U.S. = 2.0%

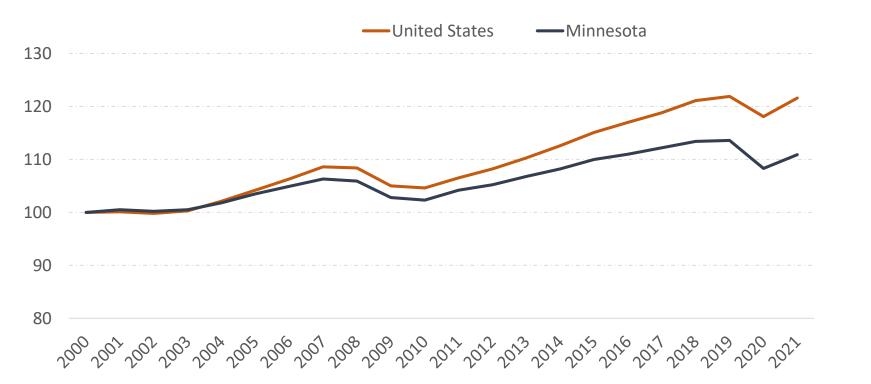
Source: Minnesota Chamber analysis of Bureau of Economic Analysis data

Minnesota: 2030

A framework for economic growth

## Minnesota total employment growth trailed the U.S. since 2000, growing at just more than half the rate of U.S. job growth

Total Employment 2000-2021: Index (2000 = 100)



Total employment compound annual growth rate (CAGR) 2000-2021

- MN = 0.5%
- U.S. = 0.9%

Source: Minnesota Chamber analysis of Bureau of Economic Analysis data

Minnesota: 2030

A framework for economic growth