

# Metropolitan Council

2024 Governor Walz Capital Budget Recommendations House Capital Investment Committee – March 6, 2024



## Metropolitan Council



#### **Governor Walz recommends:**

- \$37 million for busway capital improvement program
- \$5 million for inflow and infiltration grant program
- \$2.5 million for the regional parks and trails bonding program

### Busway Capital Improvement Program



## **Busway Capital Improvement Program**

#### **Bus Rapid Transit**

- Serves the highest ridership corridors best when there is:
  - Faster, frequent, and more reliable service
  - Enhanced stations
  - An easy-to-use network serving all-day, allpurpose trips



# Metropolitan Council

### **Bus Rapid Transit Provides**





Improved Service



Enhanced Facilities



Attractive, reliable, efficient service

### Busway Capital Improvement Program



#### \$37 million

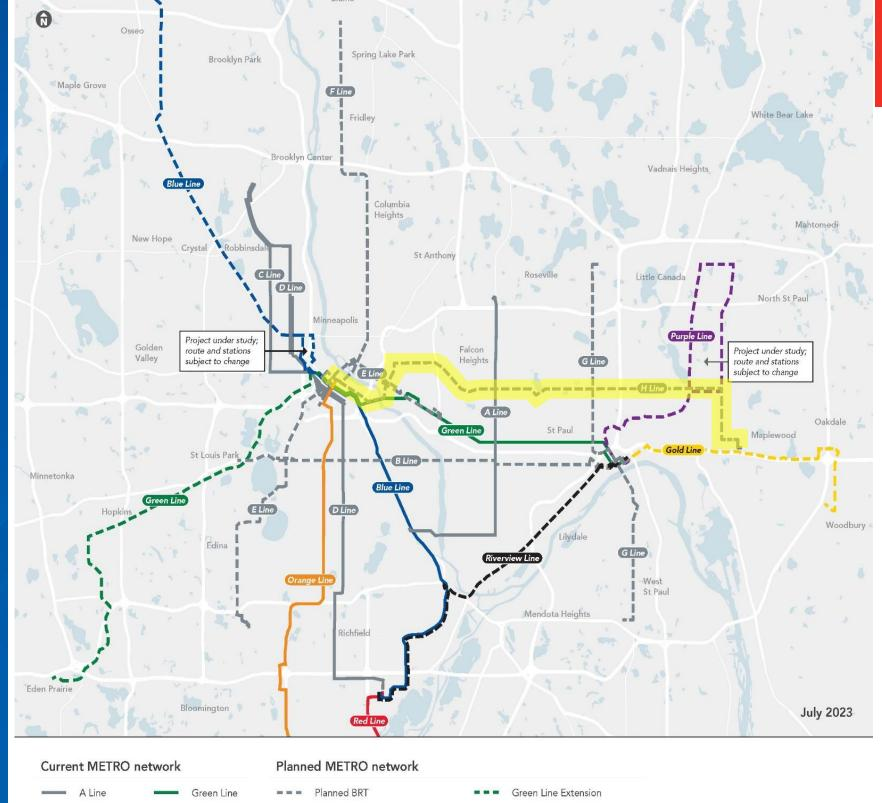
#### H Line (Como / Maryland from Minneapolis to Sun Ray)

- Expands network of fast, frequent, all-day transitway service
- Potential to leverage \$75 million in federal funding
- For environmental work, right-of-way acquisition, design, construction, and other potential bondeligible uses

Remaining funds would advance J, K, L lines to be prioritized through 2025 plan update, incorporating current data and community engagement



#### H Line Route (Como / Maryland from Minneapolis to Sun Ray)





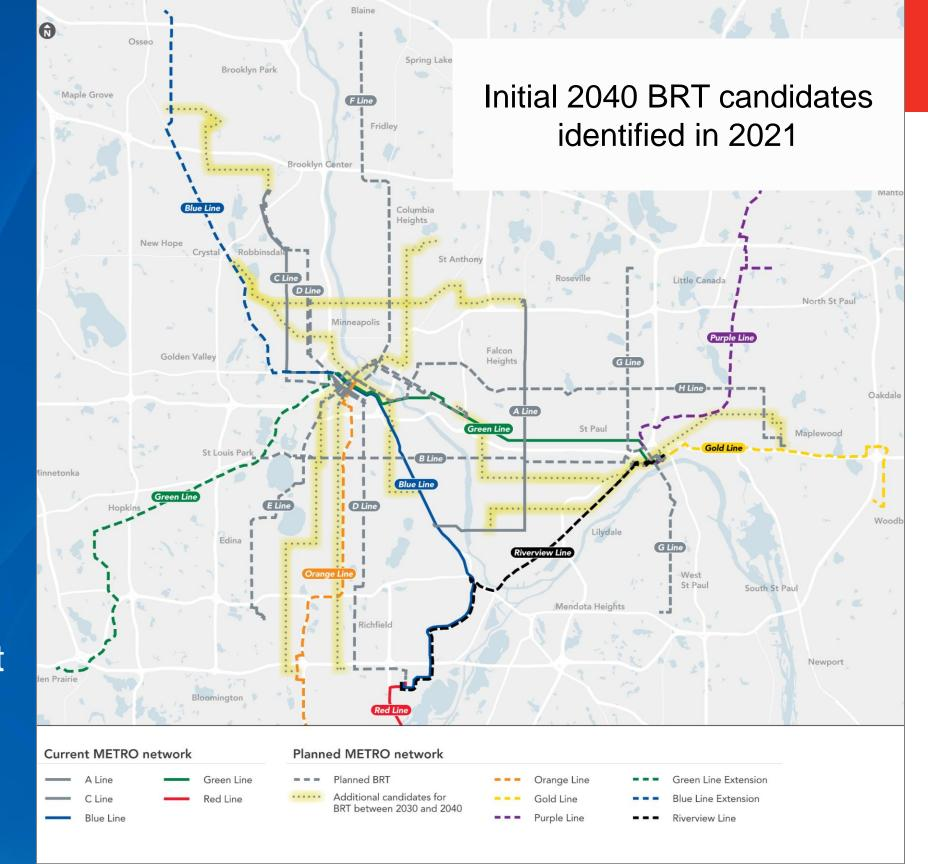


# 2025 BRT plan update


Identify J, K, L lines

Revisit candidates first identified in 2021

Consider others based on data and engagement



# Inflow and Infiltration Grant Program



# Metropolitan Council

## Sustainability: Water



Build a resilient region that mitigates its adverse contribution to climate change, with a focus on water quality, and meets the challenge of the climate crisis.

# Wastewater System

#### **WHO WE SERVE**

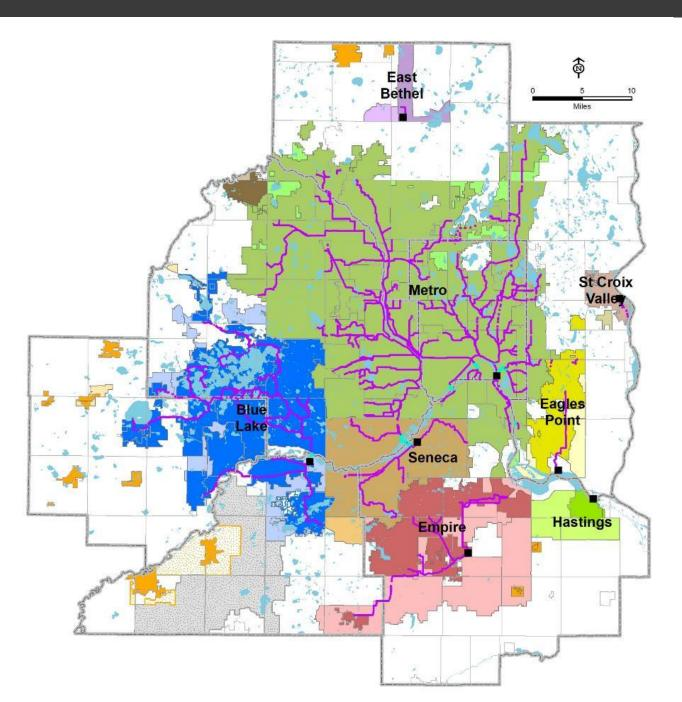
- 7-county Metro Area
- 111 communities
- 2,800,000+ people

#### **OUR FACILITIES**

- 9 wastewater treatment plants
- 610 miles of interceptors
- 250 million gallons per day (avg.)

#### **OUR ORGANIZATION**

- 600+ employees
- \$7 billion in valued assets
- \$150 million / year capital program



### Wastewater System

#### **Metropolitan Council**

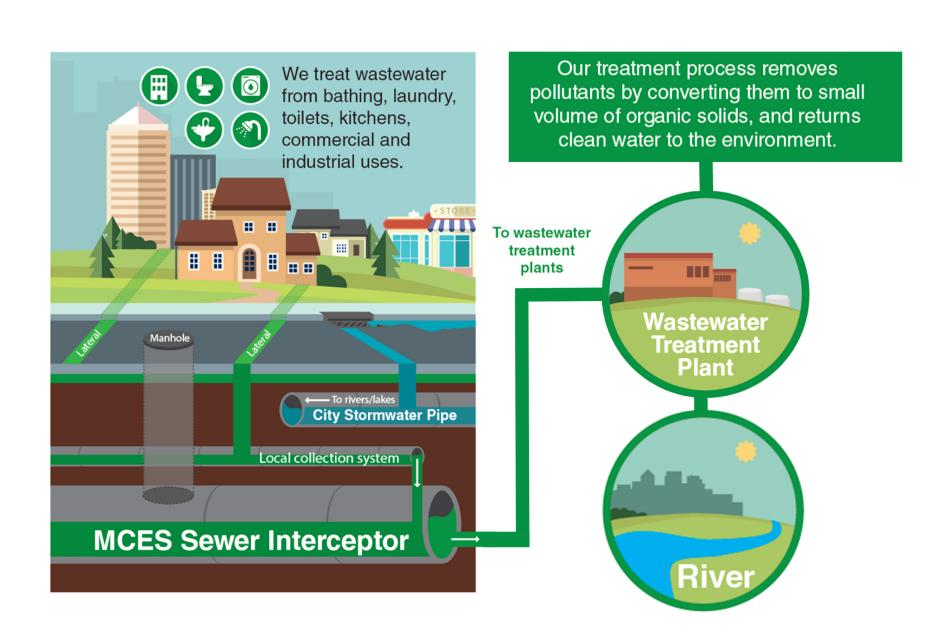
Regional infrastructure

#### Cities and townships

 Connect from the street to regional infrastructure

#### **Property owners**

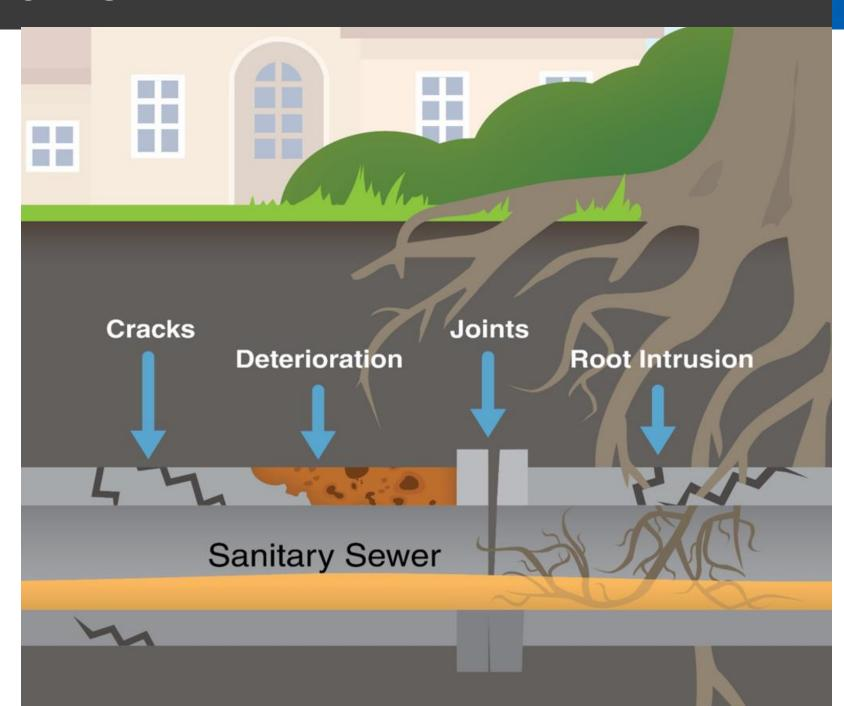
 Connect from the property to the street



#### Inflow and Infiltration

# The cost of clear water in the wastewater system

- Unnecessarily treats clear water along with wastewater
- Causes sewer backups into homes
- Causes sewer overflows into rivers and lakes
- Increases sewers and utility fees
- Increases the need for larger and more expensive sewer pipes and treatment facilities



# Repair pipes that connect to regional infrastructure

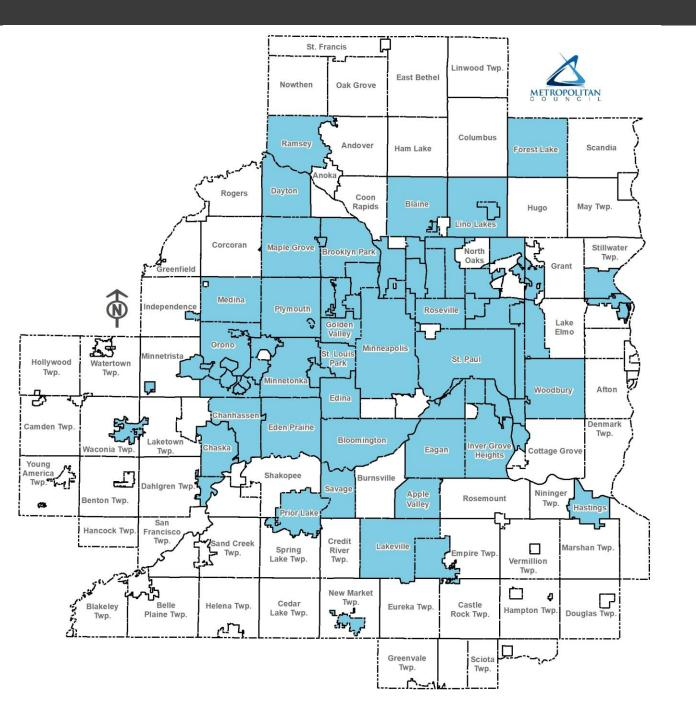


# Municipal infrastructure capital improvements grant program: \$5 Million

- Grants to municipalities to reduce clear water in the municipal wastewater collection system
  - Grant funding traditionally covers up to 50 percent of the inflow and infiltration portion of project cost
- Cities are eligible if:
  - They have excessive contributions of inflow and infiltration, or
  - Have a measurable flow rate within 20 percent of the allowable flow limit

# Over 80 cities and townships impacted by inflow and infiltration

Apple Valley • Arden Hills • Bayport • Birchwood • Blaine • Bloomington • Brooklyn Center • Brooklyn Park • Carver • Centerville • Chanhassen • Chaska • Columbia Heights • Crystal • Dayton • Deephaven • Eagan • Eden Prairie • Edina • Elko-New Market • Excelsior • Farmington • Forest Lake • Fridley • Golden Valley • Greenwood • Hastings • Hopkins • Inver Grove Heights • Lakeville • Lauderdale • Lexington • Lilydale • Lino Lakes • Little Canada • Long Lake • Mahtomedi • Maple Grove • Maple Plain • Maplewood • Medicine Lake • Medina • Mendota • Mendota Heights • Minneapolis • Minnetonka • Minnetonka Beach • Mound • Mounds View • New Brighton • New Hope • Newport • North St. Paul • Oak Park Heights • Oakdale • Orono • Osseo • Plymouth • Prior Lake • Ramsey • Robbinsdale • Roseville • Savage • Shoreview • Shorewood • South St. Paul • Spring Park • St. Anthony • St. Bonifacius • St. Louis Park • St. Paul • St. Paul Park • Stillwater • Spring Park • Tonka Bay • Vadnais Heights • Waconia • Wayzata • West St. Paul • White Bear Township • Woodbury



Regional Parks and Trails Bonding Program



## Sustainability: Parks

Build a resilient region that fosters healthy residents and communities through investments in parks and trail infrastructure, supports active living, and restores natural resources to help mitigate the challenges of the climate crisis.



#### Regional Parks and Trails

#### \$2.5 million

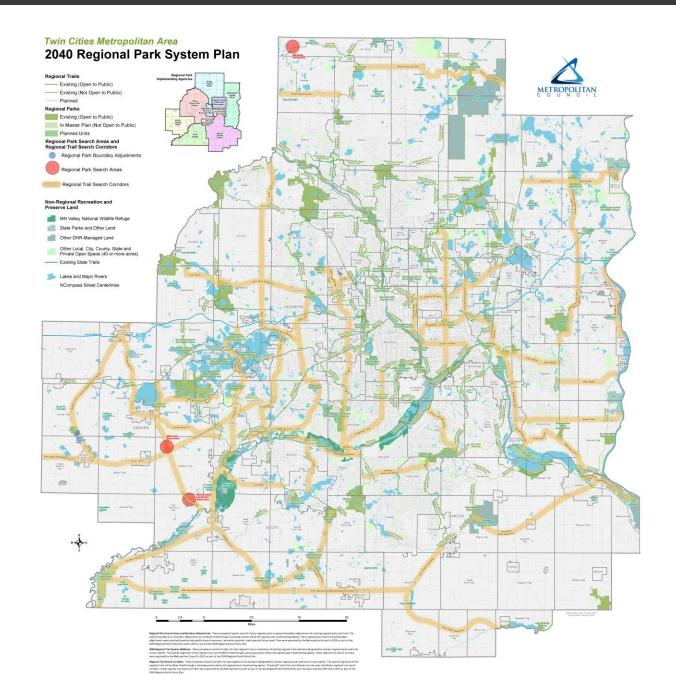
- Matched with \$1.67 million in regional funds to improve regional parks and trails
- 100% of funds passed through to the ten regional park implementing agencies
- Critical investments distributed across the region



# Regional Parks System

# The region's parks and trails

- Connect people to the outdoors
- Protect natural resources
- Make sure everyone in the region has access and feels welcomed



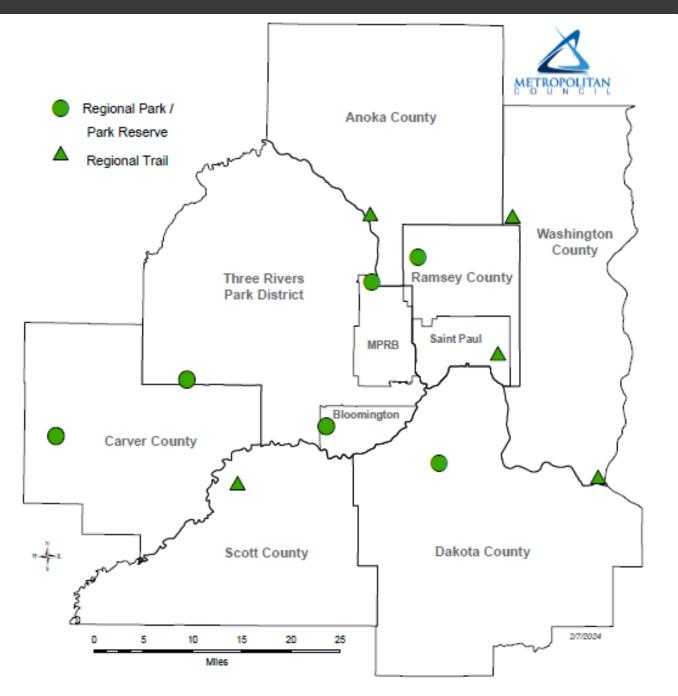
# Breakdown by Agency

Regional Park Implementing Agency	Amount
Anoka County	\$407,297
Bloomington	\$97,941
Carver County	\$129,791
Dakota County	\$453,638
Minneapolis Park & Recreation Board	\$869,914
Ramsey County	\$364,867
Saint Paul	\$475,921
Scott County	\$156,473
Three Rivers Park District	\$925,936
Washington County	\$284,890
Total State Bond + Council Match	\$4,166,667

## Improving Parks Across the Region

# \$2.5 million + \$1.67 million matching regional funds

- This funding would contribute to 11 projects throughout the region
- Improving trails, beaches, facilities, and accessibility features to meet wide-ranging needs





#### **Charlie Zelle**

Chair, Metropolitan Council

