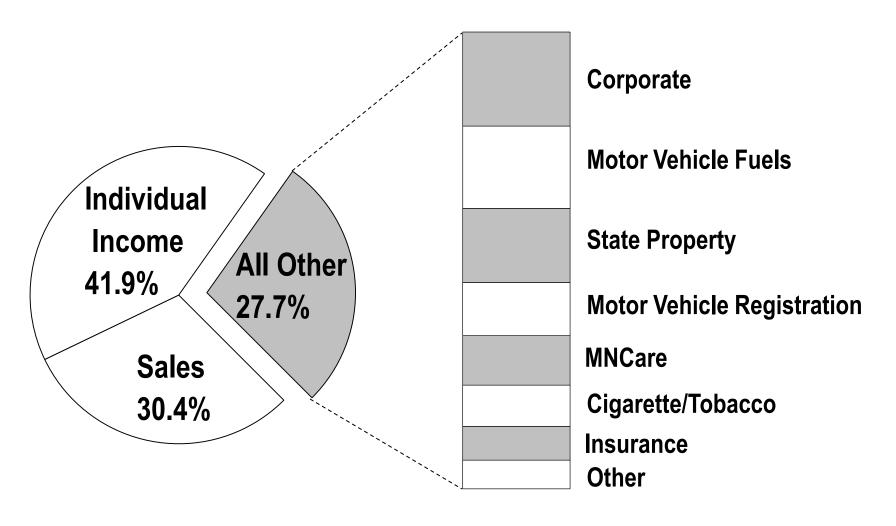
## **Background Briefing on Minnesota Taxes**

Presentation to House Taxes Committee

January 11, 2011

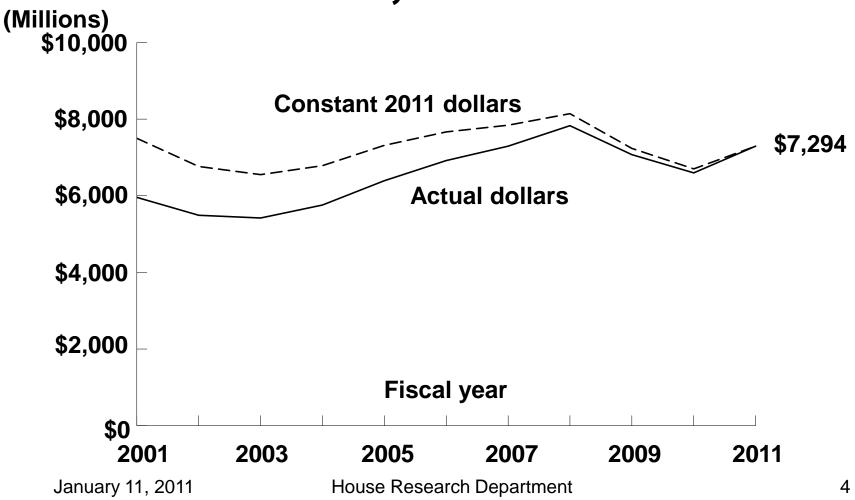
### **State Tax Revenues**



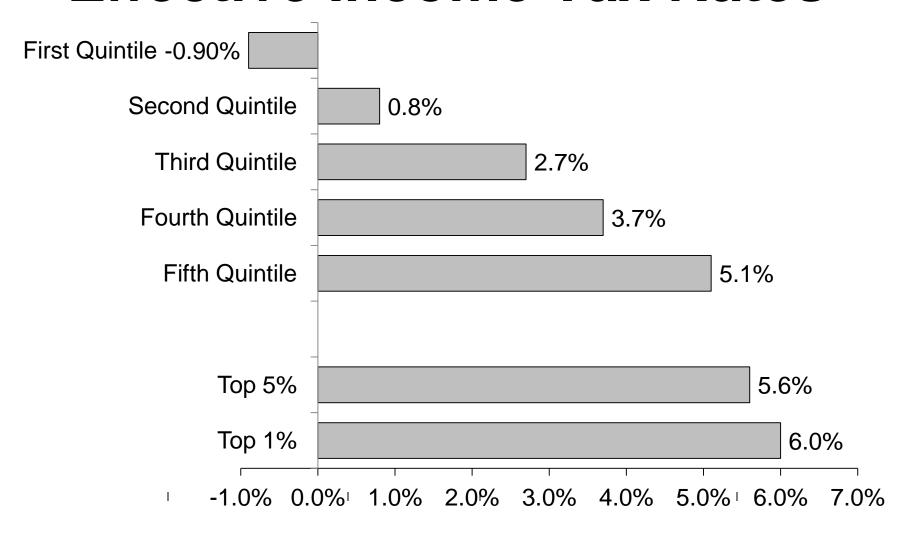
#### **Income Tax Revenue**

- \$7.3 billion projected for FY 2011
  - \$59 million in reciprocity payments from Wisconsin
- Roughly 42% of state tax revenue
- All goes to general fund

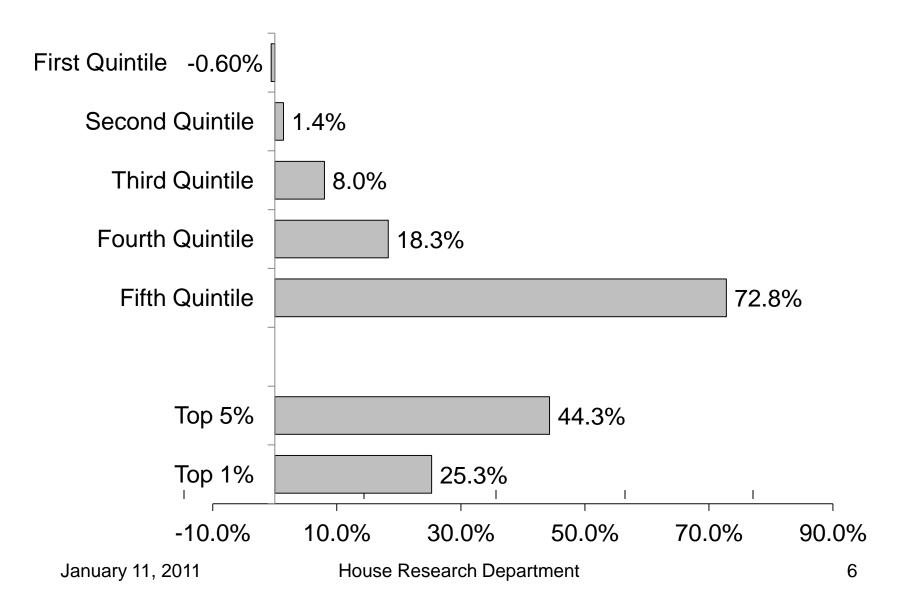
# Individual Income Tax Revenues, FY 2001-2011



#### **Effective Income Tax Rates**



## **Percent of Tax Paid**



### MN Individual Income Tax

- Relies on federal income tax to make it easy for
  - taxpayers to comply with
  - state to administer
- Incorporates federal law by reference
- Federal compliance and enforcement efforts flow through to state

### **Deductions vs. Credits**

- A deduction is a subtraction from taxable income
  - reduces the amount of income subject to tax
- A credit is a subtraction from tax
  - reduces the amount of tax

### **MN Deductions**

- Required by federal law
  - U.S. bond interest
  - Railroad retirement benefits
  - On-reservation earnings (members of Indian tribes)

## **MN Deductions**

- K-12 education expenses
- Charitable contributions (nonitemizers)
- Elderly subtraction
- Active service military pay
- JOBZ
- Organ donation expenses
- Other

#### K-12 Education Deduction

- No income limit for eligibility
- Maximum deduction equals
  - \$2,500 for students grades 7-12
  - \$1,625 for students grades K-6
- Same eligible expenses as credit PLUS nonpublic school tuition

## MN Rates and Brackets Married joint filers, tax year 2011

Income bracket	Tax Rate
\$0 to \$33,770	5.35%
\$33,771 to \$134,170	7.05%
Over \$134,170	7.85%

## **Nonrefundable Credits**

Nonrefundable credits offset liability, but not to less than zero

## Credit for Taxes Paid to Other States

- Resident taxpayers calculate tax on all their income, including amounts earned in other states
- Taxpayers may claim a credit against Minnesota tax equal to the tax paid to other states
- \$120.0 million in TY 2008

## **Marriage Penalty Credit**

- Credit based on
  - earnings of each spouse
  - combined taxable income
- Offsets marriage penalty in MN's rate and bracket structure
- Maximum credit of \$347 in TY 2011
- \$60.5 million in FY 2011

## Long-term Care Credit

- 25% of premiums not claimed as federal deduction
- Maximum credit of \$100 per beneficiary (\$200 for married joint filers)
- 61,034 claims in tax year 2008
- \$7.7 million in FY 2011

## **Credit for Past Military Service**

- Available to retirees with 20 years of service, or disabled
- Maximum credit of \$750
- Phased out for incomes over \$30,000
- 1,507 claimants in tax year 2009
- \$1.0 million in FY 2011

## **Health Insurance Credit**

- 20% of first 12 months of section 125 plan health insurance premiums for individuals who did not previously have coverage
- Income limited; tied to federal poverty guidelines
- 122 claimants in tax year 2009
- \$0.7 million in FY 2011

#### **Refundable Credits**

Refundable credits offset liability, with any excess paid as a refund

## **Working Family Credit**

- Equals a percentage of earned income; maximum credit \$1,788 in TY 2011
- Phases out as income increases;
   maximum income in TY 2011 is \$40,889
- About 300,000 claimants in 2008, average credit of \$581
- \$183.4 million in FY 2011

## K-12 Education Credit

- Offsets 75% of eligible K-12 expenses
- Maximum credit equals \$1,000 per child
- Subject to income-based phaseout starting at \$33,500; maximum income depends on number of children
- About 54,000 claimants in 2008, average credit of \$264
- \$13.4 million in FY 2011

## **Dependent Care Credit**

- Tied to federal credit, based on child care expenses
- Maximum credit of \$1,440
- Phases out as income increases;
   maximum income in TY 2011 is \$37,370
- About 36,000 claimants in 2008, average credit of \$392
- \$14.2 million in FY 2011

## **JOBZ Credit**

- Refundable credit for businesses that increase employment in JOBZ
- 7% rate applies to wages paid to an employee over \$35,070, but not over \$116,880 (TY2010 amounts; these are indexed for inflation)
- Credit calculation prevents payment if other MN employment reduced

## Military Service Credit

- \$120 for each month served in a combat zone
- Surviving spouse/dependent child may claim credit for individuals killed in a combat zone
- About 3,000 claimants per year, average credit of \$828
- \$1.8 million in FY 2011

## **Bovine TB Testing Credit**

- 50 percent of testing costs for noncorporate cattle owners; 25 percent for corporate owners
- \$0.1 million in FY 2011
- Cost fluctuates depending on incidence of bovine TB in MN

## **Angel Investment Credit**

- 25% of investment in small businesses; maximum credit of \$125,000
- Businesses must be located in Minnesota and be certified by DEED as engaged in one of several fields involving technology
- \$17 million in FY 2011

## Historic Structure Rehabilitation Credit/Grant

- Matches the 20% federal historic credit, and offsets the costs of rehabilitating a certified historic structure
- Credit claimed after rehabilitated property placed in service
- \$1.2 million in FY 2011 in credits and grants

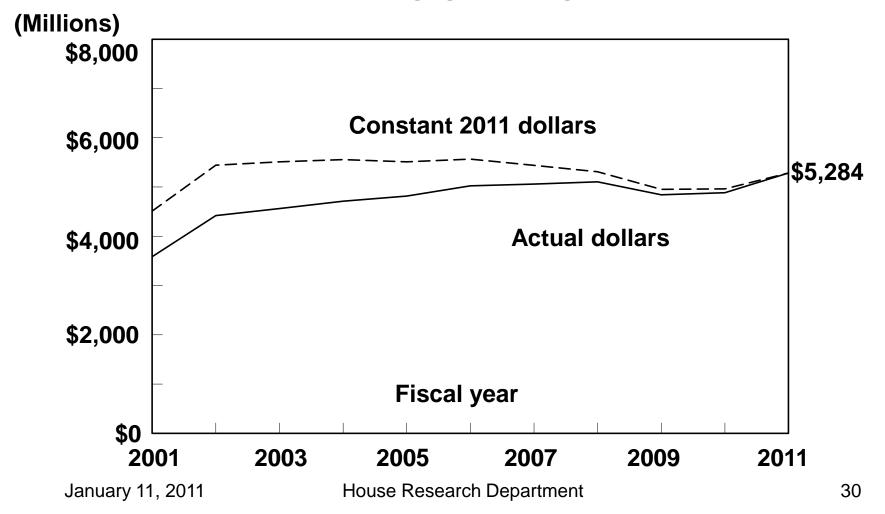
## **Research Credit**

- Allows owners of S corporations, partnerships, and LLCs a credit for increasing R&D expenditures
- Based on similar federal credit
- 10% of 1<sup>st</sup> \$2 million; 2.5% of excess
- New (under individual tax) for TY2010
- \$1.1 million in FY2011 (individual only)

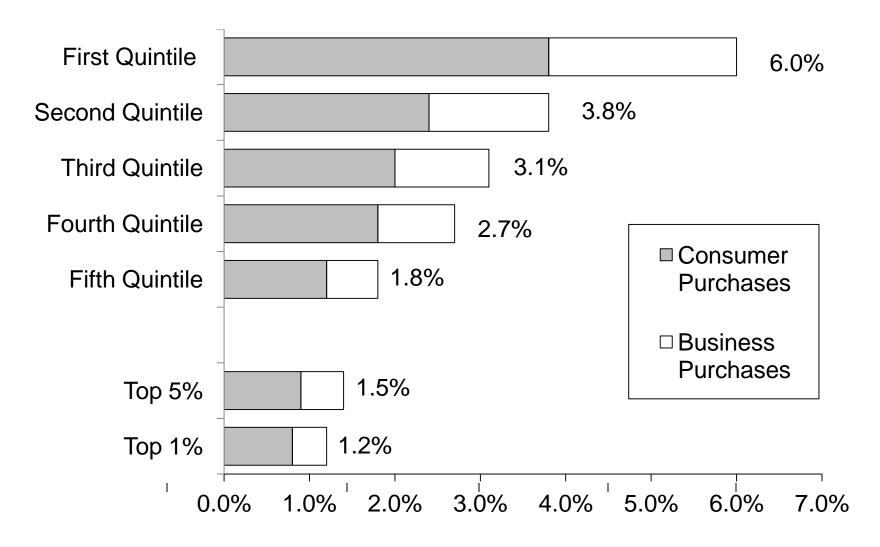
### Sales Tax Revenue

- \$5.3 billion projected for FY 2011
  - -\$479 million is motor vehicle sales tax
- Slightly under 1/3 of state tax revenue
- Business pays about 45% of the tax

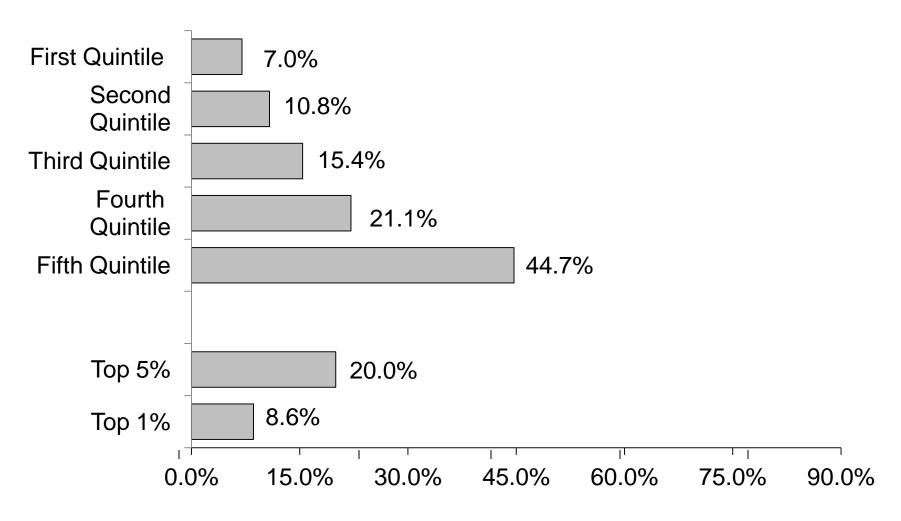
## Sales Tax Revenues, FY 2001-2011



## **Effective Sales Tax Rates**



## Percent of Tax Paid (Business & Consumer Purchases)



## Distribution of Sales Tax Revenues

- Most of the revenues goes to the general fund except the following:
  - motor vehicle sales tax
  - tax on motor vehicle leases
  - Lottery in-lieu payments
  - Revenue from the Legacy amendment rate (0.375%)

## The Legacy Amendment

- Rate of 0.375% added to 6.5% rate
- Effective July 1, 2009, for 20 years
- Constitutionally dedicated
- Revenue in FY 2011 \$249.7 million
  - 33% to the outdoor heritage fund
  - -33% to the clean water fund
  - 14.25% to the parks and trails fund
  - 19.75% to the arts & cultural heritage fund

## **Sales Tax Rates**

- General rate 6.875%
- Special rates
  - Short term rental motor vehicles: 13.075%
  - Manufactured housing and park trailers:
    6.875% on 65% of the cost
  - Motor vehicle sales tax: 6.5%

### Sales Tax Base

- Goods (personal property) are usually taxable unless specifically exempted
- Services and other intangibles (e.g., digital downloads) are usually not taxable unless specifically included

## Major Exemptions for Individuals

- Food for home consumption
- Clothing
- Home heating fuels
- Motor fuels subject to gas tax
- All drugs for human consumption
- Newspaper and subscription magazines
- Cigarettes (subject to in-lieu tax)

# Major Business and Farm Sales Tax Exemptions

- Capital equipment
- Farm machinery
- Certain direct inputs to agricultural and industrial production
- Certain direct inputs for some taxable services

# Other Major Sales Tax Exemptions

- Sales to schools, the federal government, public libraries, and hospitals
- Selected other sales to local governments
- Sales to nonprofit charitable organizations
- Certain sales by nonprofit charitable organizations

### Sales Tax and Remote Sales

- The state cannot constitutionally impose a duty to collect sales tax on remote sellers that do not have a physical presence in the state (nexus)
- Congress can impose a duty to collect on remote sellers but has not done so
- State revenue losses from retail remote sales is estimated to be \$204 million in 2011

# Streamlined Sales and Use Tax Agreement (SSUTA)

- An agreement to simplify and standardize tax administration and collection between states
- Minnesota is one of 20 full members of SSUTA which also has 4 associate members
- Since joining SSUTA, Minnesota collected \$87.4 million voluntarily (first 4.75 years)
- In September Minnesota was found "out of compliance" with SSUTA – sanctions have not been determined

### **Local Sales Taxes**

- 23 cities in the state currently impose a general local sales tax of 0.5%
- Duluth and Cook County impose a tax of 1%
- Hennepin County imposes a tax of 0.15% for the Twins ballpark
- All these local taxes are required to expire except for Duluth tax

### Local Sales Taxes, cont.

- Anoka, Dakota, Hennepin, Ramsey and Washington Co. tax at 0.25% for transit
- The two remaining metro area counties may impose the transit tax in the future
- All other counties may impose a 0.5% tax for transportation purposes with voter approval
- The metro transit taxes do not expire

### **Corporate Franchise Tax**

- Tax base is (largely) the profits of "C" corporations
- Multi-state corporations use weighted 3 factor apportionment of sales, payroll and property (90-5-5 for TY11); this favors corporations with more operations in Minnesota
- Tax rate of 9.8%

### **Corporate Franchise Tax**

- Credits allowed for
  - research
  - taxes paid to other states
  - -JOBZ
  - Historic structure rehabilitation
- Minimum fee applies to all businesses, including S corporations and partnerships

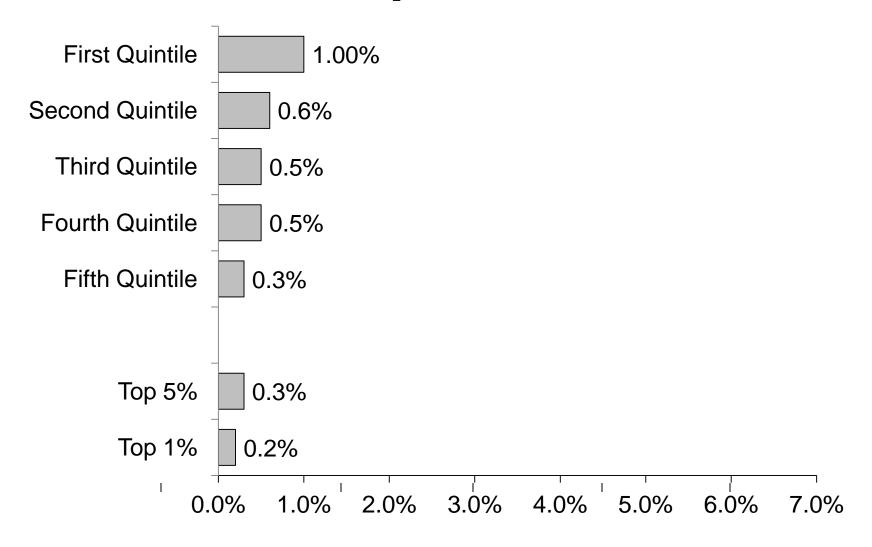
### **Corporate Franchise Tax**

- \$1.0 billion in FY 2011
- Most volatile revenue source of the major taxes
  - \$529 million in FY 2002
  - \$1,171 million in FY 2007
  - \$663 million in FY 2010
- Single sales apportionment phasing in by 2014 (next slide)

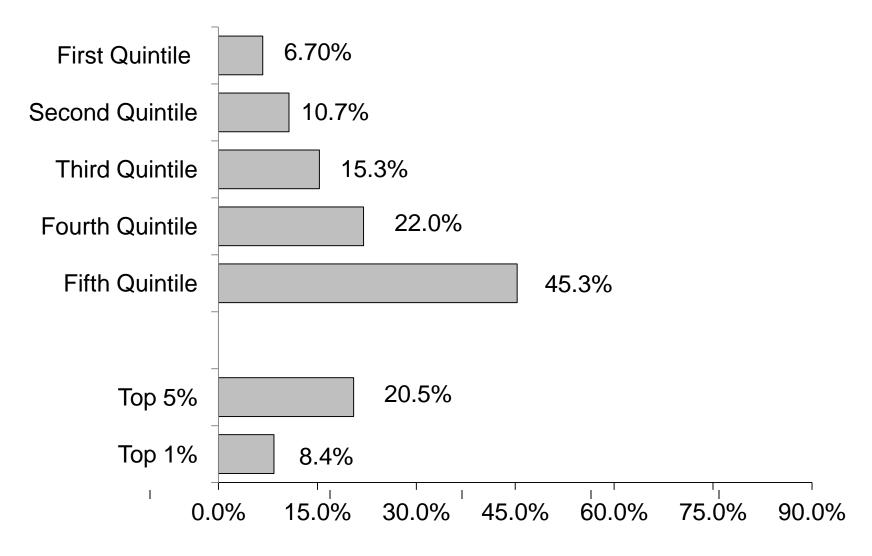
## Corporate Franchise Tax Phase-in of Sales Apportionment

Tax year	Sales	Property	Payroll
2009	84%	8%	8%
2010	87%	6.5%	6.5%
2011	90%	5%	5%
2012	93%	3.5%	3.5%
2013	96%	2%	2%
2014	100%	0	0

### **Effective Corporate Tax Rates**



### **Percent of Tax Paid**



### **Motor Vehicle Fuels Tax**

- Tax base is motor fuels used by vehicles on public highways
- Tax rate is 25 cents per gallon
- Additional debt service surcharge of 0.5 cents to 3.5 cents (0.5 cents in FY2009 rising to a maximum of 3.5 cents in 2013 and later)

### **Motor Vehicle Fuels Tax**

- Revenues are constitutionally dedicated to highway user trust fund.
- Local governments receive a share of the revenues from the fund under county and municipal state aid street funds
- \$847 million in FY 2011

## **Cigarette and Tobacco Tax**

- Tax on cigarettes is a per unit tax, while the tobacco products tax is a percent of the price
- Tax rate is 48 cents per pack of 20 for cigarettes; 35% of wholesale price for tobacco products
- Additional health impact fee applies at rates of 75 cents per pack and 35% of wholesale price for tobacco products

## **Cigarette and Tobacco Tax**

- \$424 million in FY 2011 (including fees)
- About \$31 million of the revenues dedicated to health research
- 35 cent/pack fee applies to nonsettlement cigarettes (about \$2.7 million of the revenue)

## Alcoholic Beverage Excise Taxes

- Taxes are per unit of the beverage
- Tax rates vary by beverage type
  - \$5.03/gallon for distilled spirits;
  - \$.30/gallon for table wine;
  - \$.15/gallon for strong beer; and
  - \$.08/gallon for 3.2 beer

## Alcoholic Beverage Excise Taxes

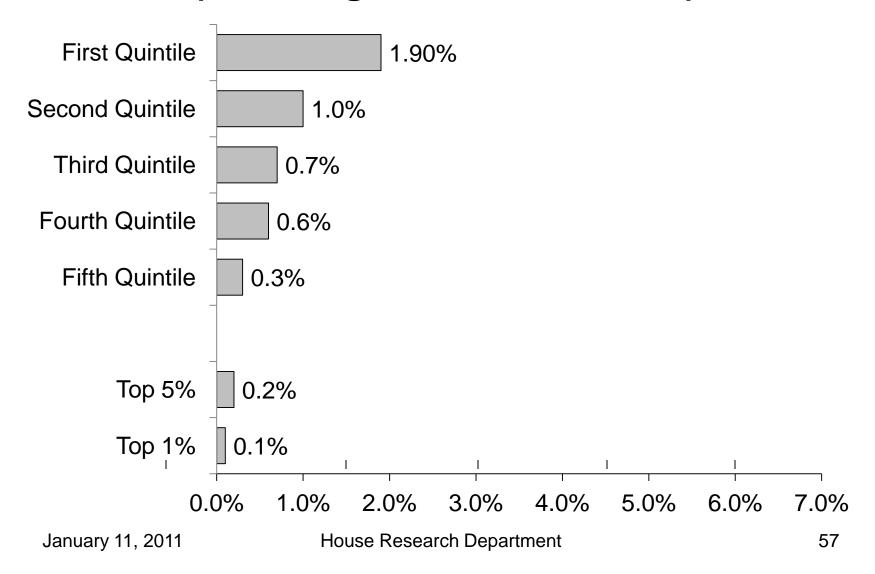
- The tax is generally unrelated to alcoholic content or price, although higher rates apply to wines with higher alcoholic content
- \$77 million in FY 2011

## **Alcoholic Beverage Gross Receipts Tax**

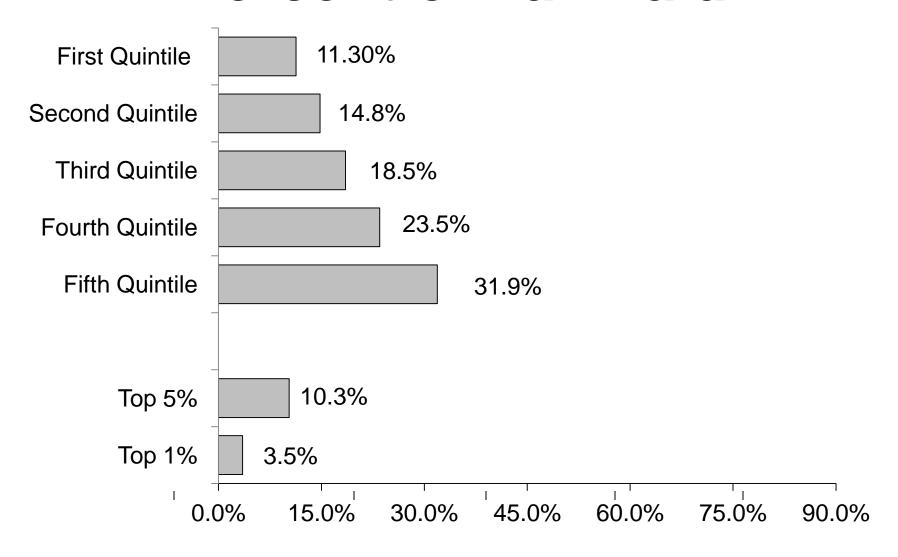
- Functions like a retail sales tax on both on-sale and off-sale purchases of liquor, wine, and beer (including 3.2 beer)
- Replaced high general sales tax rate on these purchases to comply with SSUTA
- \$67.6 million in FY 2010 (receipts also reflected in MMB's sales tax revenues)

## **Effective Excise Tax Rates**

(fuels, cigarette and alcohol)



### **Percent of Tax Paid**



### **Motor Vehicle License**

- Tax base is base value of passenger vehicles
- Tax rate is 1.25% of base value
- Tax reduces as vehicle ages under statutory depreciation schedule
- \$35 minimum applies when vehicle is 11 years old

### **Motor Vehicle License**

- Revenues are dedicated to highway user trust fund
- \$545 million in FY 2011

### MinnesotaCare Taxes

- Tax base is gross revenues of health care providers
- Tax rate is 2%
- Medicare and federal employees health programs are exempt
- Revenues are used to fund the MinnesotaCare program
- \$503 million in FY 2011

### **Insurance Premium Tax**

- Tax base is gross premiums
- Basic tax rate is 2%. Lower rates apply to some mutual companies.
- Does not apply to fraternal benefit societies
- 1.5% rate applies to life insurance
- 1% rate applies to HMOs and nonprofit health service plan corporations

### **Insurance Premium Tax**

- Retaliatory tax applies
- Federal law allows discrimination against interstate commerce
- \$348 million in FY 2011
- Portions of the tax are dedicated MinnnesotaCare; police and fire pension aid

### **Estate Tax**

#### Tax is based on federal law rules

- Pick-up tax from 1986-2001 reduced federal tax dollar-for-dollar
- Tax is now "stand-alone" tax
- Deductible in computing federal estate tax

### **Estate Tax**

- Tax is based on market value of estate, less
  - Transfers to surviving spouse
  - Charitable bequests
  - Exemption amount of \$1 million
- Tax rates range from 6.4% to 16%

### **Estate Tax**

- \$154 million in FY 2011
- Very volatile tax (\$216 million in FY 2006; \$54 million in FY 2001)
- 29 states (including ND, SD, WI) have no taxes for decedents dying in 2011
- Effect on domicile decisions?
- Progressive: Suits index of 0.25

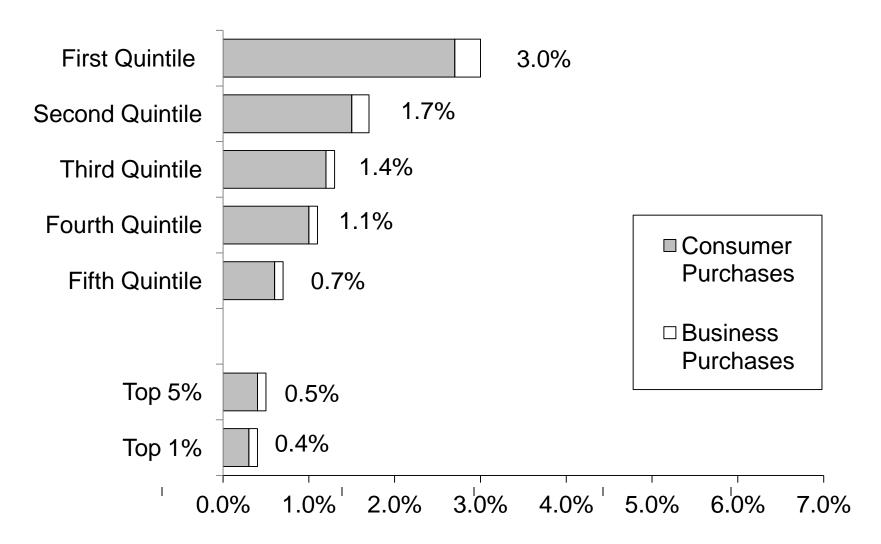
## **Mortgage Registry Tax**

- Tax imposed on principal debt secured by mortgage of real property in state
- Rate is 0.23 percent of principal debt
- Collected by lender, paid to county treasurer where property is located
- Distribution: State 97%; County 3%
- Total FY 2011 revenue: \$80.7 million

### **Deed Transfer Tax**

- Tax imposed when real estate is transferred (contracts for deed exempt)
- Rate is 0.33 percent of consideration
- Paid by person who transfers property, to county treasurer where property is located
- Distribution: State 97%; County 3%
- Total FY 2011 revenue: \$45.1 million

#### **Effective Other State Tax Rates**



### **Percent of Tax Paid**

